

Full-Time Rates

Classification/Job Title	Range	Step 1	Step 2	Step 3	Step 4	Step 5	Group
Administrative Assistant I	246E Hourly	23.11	24.52	26.03	27.63	29.33	SEIU
Maintenance Specialist I	Bi-Weekly	1,849.10	1,961.80	2,082.56	2,210.14	2,346.32	
	Annually	48,076.60	51,006.80	54,146.56	57,463.64	61,004.32	
Administrative Assistant II	270E Hourly	26.03	27.63	29.31	31.12	33.03	SEIU
Maintenance Specialist II	Bi-Weekly	2,082.56	2,210.14	2,345.17	2,489.93	2,642.71	
	Annually	54,146.56	57,463.64	60,974.42	64,738.18	68,710.46	
Maintenance Specialist I (W/WW)	247E Hourly	26.56	28.18	29.91	31.75	33.71	SEIU
	Bi-Weekly	2,124.61	2,254.22	2,393.08	2,539.80	2,696.43	
	Annually	55,239.86	58,609.72	62,220.08	66,034.80	70,107.18	
Administrative Assistant III	295E Hourly	29.46	31.27	33.19	35.22	37.39	SEIU
Maintenance Specialist III	Bi-Weekly	2,357.18	2,501.96	2,655.31	2,817.24	2,991.18	
Technician I	Annually	61,286.68	65,050.96	69,038.06	73,248.24	77,770.68	
Equipment Mechanic I							
Building Inspector I							
Technician I (W/WW)	296E Hourly	30.04	31.89	33.85	35.92	38.13	SEIU
Laboratory Technician I	Bi-Weekly	2,403.54	2,551.18	2,707.95	2,873.30	3,050.13	
Wastewater Treatment Plant Operator I	Annually	62,492.04	66,330.68	70,406.70	74,705.80	79,303.38	
Water Quality Technician I							
Water Treatment Operator I							
Maintenance Specialist II (W/WW)	271E Hourly	30.51	32.37	34.35	36.48	38.71	SEIU
	Bi-Weekly	2,440.45	2,589.83	2,748.39	2,918.17	3,097.14	
	Annually	63,451.70	67,335.58	71,458.14	75,872.42	80,525.64	
Permit Technician	310E Hourly	31.75	33.69	35.76	37.95	40.28	SEIU
Technician II	Bi-Weekly	2,539.74	2,695.35	2,860.72	3,035.80	3,222.36	
Community Services Officer	Annually	66,033.24	70,079.10	74,378.72	78,930.80	83,781.36	
Crime Analyst							
Equipment Mechanic II							
Police Officer Recruit							
Technician II (W/WW)	311E Hourly	33.27	35.31	37.47	39.76	42.20	SEIU
Laboratory Technician II	Bi-Weekly	2,661.67	2,824.58	2,997.48	3,180.95	3,376.19	
Water Treatment Operator II	Annually	69,203.42	73,439.08	77,934.48	82,704.70	87,780.94	
Wastewater Treatment Plant Operator II							
Water Quality Technician II							
Maintenance Specialist III (W/WW)	298E Hourly	33.57	35.64	37.83	40.14	42.61	SEIU
	Bi-Weekly	2,685.83	2,850.91	3,026.18	3,211.07	3,408.75	
	Annually	69,831.58	74,123.66	78,680.68	83,487.82	88,627.50	
Dispatcher	306C Hourly	34.83	36.95	39.21	41.60	44.15	POA
	Bi-Weekly	2,786.00	2,956.06	3,136.61	3,328.31	3,531.75	
	Annually	72,436.00	76,857.56	81,551.86	86,536.06	91,825.50	

# Attachment 1, Exhibit A



Technician III	339E	Hourly	36.65	38.91	41.28	43.83	46.52	SEIU
Assistant Planner		Bi-Weekly	2,932.25	3,112.47	3,302.46	3,506.12	3,721.29	
Building Inspector III		Annually	76,238.50	80,924.22	85,863.96	91,159.12	96,753.54	
Engineering Inspector								
Engineering Technician III								
Fire Prevention Specialist I								
Information Systems Technician III								
Supervisor/Professional/Coordinator I	339E	Hourly	36.65	38.91	41.28	43.83	46.52	SEIU
Administrative Services Coordinator		Bi-Weekly	2,932.25	3,112.47	3,302.46	3,506.12	3,721.29	
Adult Services Librarian		Annually	76,238.50	80,924.22	85,863.96	91,159.12	96,753.54	
Aquatics Coordinator								
Children's Services Librarian								
Civic Engagement Coordinator								
Emergency Services Coordinator								
Facilities Maintenance Supervisor								
Fleet Supervisor								
Landscape Supervisor								
Library Volunteer Coordinator								
Outreach Services Librarian								
Parking Coordinator								
Parks and Trails Supervisor								
Records Supervisor								
Recreation Marketing Coordinator								
Recreation Program Coordinator								
Recreation Volunteer Coordinator								
Senior Accountant								
Streets Maintenance Supervisor								
Technical Services Librarian								
Utility Billing Supervisor								
Supervisor/Professional/Coordinator I	338B	Hourly	36.65	38.91	41.28	43.83	46.52	MGMT
Executive Assistant/Deputy City Clerk		Bi-Weekly	2,932.25	3,112.47	3,302.46	3,506.12	3,721.29	
Human Resources Specialist		Annually	76,238.50	80,924.22	85,863.96	91,159.12	96,753.54	
Payroll/Risk Coordinator								
Fechnician III (W/WW)	340E	Hourly	37.38	39.67	42.10	44.69	47.44	SEIU
Wastewater Treatment Plant Operator III		Bi-Weekly	2,990.05	3,173.71	3,368.24	3,575.38	3,795.11	
Water Treatment Operator III		Annually	77,741.30	82,516.46	87,574.24	92,959.88	98,672.86	
Water Distribution Chief Operator								
Firefighter* - 56 hour	344C	Hourly	27.67	29.39	31.20	33.12	35.16	IAFF
		Bi-Weekly*	3,099.04	3,291.68	3,494.40	3,709.44	3,937.92	
		Annually*	80,575.04	85,583.68	90,854.40	96,445.44	102,385.92	
Firefighter - 40 hour	344C	Hourly	38.74	41.15	43.68	46.37	49.22	IAFF
		Bi-Weekly	3,099.04	3,291.68	3,494.40	3,709.44	3,937.92	
		Annually	80,575.04	85,583.68	90,854.40	96,445.44	102,385.92	



Pretreatment Coordinator	358E	Hourly	40.28	42.75	45.38	48.15	51.12	SEIU
Technician IV		Bi-Weekly	3,222.36	3,420.32	3,630.32	3,852.31	4,089.20	
Fire Prevention Specialist II		Annually	83,781.36	88,928.32	94,388.32	100,160.06	106,319.20	
Information Systems Technician IV								
Senior Building Inspector								
Senior Engineering Inspector								
Senior Water Quality Inspector								
Technical Supervisor I (W/WW)	359E	Hourly	41.07	43.59	46.27	49.11	52.12	SEIU
Wastewater Collections Supervisor		Bi-Weekly	3,285.28	3,487.27	3,701.27	3,928.42	4,169.88	
Wastewater Laboratory Supervisor		Annually	85,417.28	90,669.02	96,233.02	102,138.92	108,416.88	
Water Quality Supervisor								
Dispatch Supervisor	348C	Hourly	41.73	44.28	46.98	49.86	52.91	POA
		Bi-Weekly	3,338.07	3,542.14	3,758.79	3,988.82	4,232.95	
		Annually	86,789.82	92,095.64	97,728.54	103,709.32	110,056.70	
Professional Manager I	362B	Hourly	42.11	44.68	47.43	50.35	53.44	MGMT
Associate Development Review Engineer		Bi-Weekly	3,369.04	3,574.44	3,794.75	4,027.66	4,275.39	
Associate Planner		Annually	87,595.04	92,935.44	98,663.50	104,719.16	111,160.14	
Development Services Manager		-						
irefighter/Paramedic* - 56 hour	363C	Hourly	31.03	32.95	34.99	37.15	39.44	IAFF
		Bi-Weekly*	3,475.36	3,690.40	3,918.88	4,160.80	4,417.28	
		Annually*	90,359.36	95,950.40	101,890.88	108,180.80	114,849.28	
irefighter/Paramedic - 40 hour	363C	Hourly	43.44	46.13	48.99	52.01	55.22	IAFF
<b>3</b>		, Bi-Weekly	3,475.36	3,690.40	3,918.88	4,160.80	4,417.28	
		Annually	90,359.36	95,950.40	101,890.88	108,180.80	114,849.28	
Fire Engineer* - 56 hour	355C	Hourly	31.97	33.96	36.05	38.26	40.62	IAFF
		Bi-Weekly*	3,580.64	3,803.52	4,037.60	4,285.12	4,549.44	
		Annually*	93,096.64	98,891.52	104,977.60	111,413.12	118,285.44	
ire Engineer - 40 hour	355C	Hourly	44.76	47.54	50.47	53.56	56.87	IAFF
		Bi-Weekly	3,580.64	3,803.52	4,037.60	4,285.12	4,549.44	
		Annually	93,096.64	98,891.52	104,977.60	111,413.12	118,285.44	
Fechnical Supervisor II (W/WW)	379F	Hourly	45.36	48.15	51.09	54.25	57.58	SEIU
Wastewater Chief Plant Operator	0,02	Bi-Weekly	3,628.60	3,851.75	4,087.49	4,339.85	4,606.46	02.0
Water Distribution Supervisor		Annually	94,343.60	100,145.50	106,274.74	112,836.10	119,767.96	
Water Chief Plant Operator		, and any	5 1,5 15.00	100,110.00	100,27 117 1	112,000.10	113,707.30	
Police Officer	3610	Hourly	46.16	48.96	51.97	55.15	58.53	POA
	5010	Bi-Weekly	3,692.66	3,916.93	4,157.42	4,411.67	4,682.18	. 04
		Annually	96,009.16	101,840.18	108,092.92	114,703.42	121,736.68	
Management Analyst	400R	Hourly	47.79	50.75	53.90	57.24	60.79	MGMT
anabement Analyst	4000	Bi-Weekly	3,822.89	4,059.90	4,311.62	4,578.94	4,862.84	
		Annually	99,395.14	4,039.90	4,311.02	4,378.94	126,433.84	
ire Engineer/Paramedic* - 56 hour	2700	Hourly	35.82	38.03	40.38	42.87	45.51	IAFF
ine Engineer/Farameurc - 30 11001	3700	Hourry Bi-Weekly*	35.82 4,011.84	4,259.36	40.38 4,522.56	42.87 4,801.44	45.51 5,097.12	IALL
		Annually*	4,011.84 104,307.84	4,259.36		4,801.44 124,837.44	5,097.12 132,525.12	
Fire Engineer/Deremodie 40 hour	2200			53.24	117,586.56			IAFF
Fire Engineer/Paramedic - 40 hour	3700	Hourly	50.15		56.53	60.02	63.71	IAFF
		Bi-Weekly	4,011.84	4,259.36	4,522.56	4,801.44	5,097.12	Pa
		Annually	104,307.84	110,743.36	117,586.56	124,837.44	132,525.12	Pi

# Attachment 1, Exhibit A



Assistant Human Resources Manager	411B Hourly	49.96	53.05	56.31	59.78	63.46	MGMT
City Clerk	Bi-Weekly	3,996.73	4,243.93	4,504.86	4,782.33	5,077.03	
Homeless Services Manager	Annually	103,914.98	110,342.18	117,126.36	124,340.58	132,002.78	
Professional Manager II							
Airport Manager							
Assistant Capital Projects Manager							
Deputy Building Official							
Economic Development Manager							
GIS Analyst							
Maintenance Services Superintendent							
Recreation Services Manager							
Senior Development Review Engineer							
Senior Planner							
Solid Waste Manager							
Stormwater Manager							
Support Services Manager							
Water Utility Engineer							
Fire Captain* - 56 hour	403C Hourly	38.37	40.73	43.24	45.92	48.74	IAFF
	Bi-Weekly*	4,297.44	4,561.76	4,842.88	5,143.04	5,458.88	
	Annually*	111,733.44	118,605.76	125,914.88	133,719.04	141,930.88	
Fire Captain - 40 hour	403C Hourly	53.72	57.02	60.54	64.29	68.24	IAFF
	Bi-Weekly	4,297.44	4,561.76	4,842.88	5,143.04	5,458.88	
	Annually	111,733.44	118,605.76	125,914.88	133,719.04	141,930.88	
Sergeant	421C Hourly	57.53	61.05	64.81	68.79	73.02	POA
	Bi-Weekly	4,602.76	4,884.33	5,184.40	5,503.54	5,841.20	
	Annually	119,671.76	126,992.58	134,794.40	143,092.04	151,871.20	
Fire Captain/Paramedic* - 56 hour	423C Hourly	43.24	45.92	48.74	51.76	54.95	IAFF
	Bi-Weekly*	4,842.88	5,143.04	5 <i>,</i> 458.88	5,797.12	6,154.40	
	Annually*	125,914.88	133,719.04	141,930.88	150,725.12	160,014.40	
Fire Captain/Paramedic - 40 hour	423C Hourly	60.54	64.29	68.24	72.46	76.93	IAFF
	Bi-Weekly	4,842.88	5,143.04	5 <i>,</i> 458.88	5,797.12	6,154.40	
	Annually	125,914.88	133,719.04	141,930.88	150,725.12	160,014.40	
Professional Manager III	460B Hourly	63.77	67.71	71.88	76.30	81.00	MGMT
Capital Projects Engineer	Bi-Weekly	5,101.62	5,416.95	5,750.53	6,104.13	6,480.05	
Chief Building Official	Annually	132,642.12	140,840.70	149,513.78	158,707.38	168,481.30	
City Engineer							
City Librarian							
City Planner							
Finance Manager							
Human Resources/Risk Manager							
Information Technology Manager							
Public Works Operations Manager							
Recycled Water Manager							
Utilities Planning and Engineering Manager							
Wastewater Manager							
Water Resources Manager							Ра

#### City of Paso Robles Wage Schedule Adopted: May 6, 2025 Revised: June 17, 2025

Effective Date: April 15, 2025

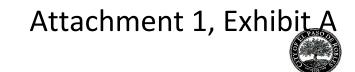
Attachment 1, Exhibit A

Operations Battalion Chief* - 56 hour	468B	Hourly	50.26	53.35	56.65	60.14	63.84	MGMT
		Bi-Weekly*	5,629.12	5,975.20	6,344.80	6,735.68	7,150.08	
		Annually*	146,357.12	155,355.20	164,964.80	175,127.68	185,902.08	
Operations Battalion Chief - 40 hour	468B	Hourly	70.37	74.70	79.31	84.19	89.38	MGMT
		Bi-Weekly	5,629.36	5,976.30	6,344.46	6,734.98	7,150.28	
		Annually	146,363.36	155,383.80	164,955.96	175,109.48	185,907.28	
Battalion Chief/Fire Marshal	468A	Hourly	70.37	74.70	79.31	84.19	89.38	MGMT
		Bi-Weekly	5,629.36	5,976.30	6,344.46	6,734.98	7,150.28	
		Annually	146,363.36	155,383.80	164,955.96	175,109.48	185,907.28	
Deputy Community Development Director/City Engineer	470A	Hourly	72.38	76.85	81.59	86.60	91.94	MGMT
		Bi-Weekly	5,790.34	6,148.23	6,526.85	6,928.19	7,354.86	
		Annually	150,548.84	159,853.98	169,698.10	180,132.94	191,226.36	
Police Commander	468C	Hourly	75.29	79.93	84.85	90.07	95.62	MGMT
		Bi-Weekly	6,023.40	6,394.52	6,788.01	7,205.66	7,649.81	
		Annually	156,608.40	166,257.52	176,488.26	187,347.16	198,895.06	
Deputy Fire Chief	500B	Hourly	78.83	83.71	88.90	94.40	100.24	MGMT
		Bi-Weekly	6,306.74	6,697.12	7,111.71	7,552.00	8,019.58	
		Annually	163,975.24	174,125.12	184,904.46	196,352.00	208,509.08	
Executive Manager	505B	Hourly	79.78	84.71	89.92	95.46	101.34	MGMT
Administrative Services Director		Bi-Weekly	6,382.21	6,776.44	7,193.55	7,636.98	8,107.33	
Assistant City Manager		Annually	165,937.46	176,187.44	187,032.30	198,561.48	210,790.58	
Community Development Director								
Community Services Director								
Public Works Director								
Utilities Director								
Safety Executive Manager	513C	Hourly	88.03	93.47	99.22	105.34	111.82	MGMT
Fire Chief		Bi-Weekly	7,042.50	7,477.21	7,937.85	8,427.37	8,945.75	
Police Chief		Annually	183,105.00	194,407.46	206,384.10	219,111.62	232,589.50	
City Manager	CMA	Hourly	129.33				129.33	
		Bi-Weekly	10,346.15				10,346.15	
		Annually	269,000.00				269,000.00	Contract

\*Annual and bi-weekly totals are based on the average number of hours worked over a 3 year period

#### City of Paso Robles Wage Schedule Adopted: May 6, 2025 Revised: June 17, 2025

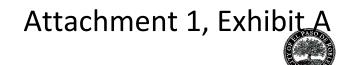
Effective Date: April 15, 2025



Part-Time Hourly Rates

Staff Aide Clerical/Customer Service Aide Maintenance Aide	SA Hourly	17.36	17.93	18.51	19.09	Part-Time
-					10100	1 art-fille
Maintonanco Aido						
Maintenance Alde						
Recreation Aide						
Aquatics Office Assistant	SAA1 Hourly	17.93	18.51	19.09	19.66	Part-Time
Staff Assistant I	SA1A Hourly	19.09	19.66	20.25	20.83	Part-Time
Library Staff Assistant I						
Recreation Staff Assistant I						
Entry-Level Labor/Maintenance						
Lifeguard/Swim Instructor	SAA2 Hourly	18.51	19.66	20.83	21.98	Part-Time
Staff Assistant II	SA2A Hourly	21.69	22.27	22.85	23.42	Part-Time
Journey-Level Labor/Maintenance						
Library Staff Assistant II						
Police Records Cadet						
Recreation Staff Assistant II						
Staff Assistant III	SA3A Hourly	24.59	25.16	25.74	26.32	Part-Time
Advanced-Level Labor/Maintenance						
Assistant Police Dispatcher						
Community Services Officer						
Engineering Intern						
Library Staff Assistant III						
Planning Intern						
Recreation Staff Assistant III						
Water Conservation Assistant						
Assistant Pool Manager	SAA3 Hourly	23.72	24.87	26.03	27.19	Part-Time
Staff Assistant IV	SA4A Hourly	28.63	29.50	30.36	31.24	Part-Time
Level II Police Officer						
Library Coordinator						
Pool Manager						
Recreation Coordinator						
Voluntoor						
Volunteer						

Title			
Reserve Police Officer	-	Uncompensated	Volunteer



Full-Time Rates

Classification/Job Title	Range	Step 1	Step 2	Step 3	Step 4	Step 5	Group
Administrative Assistant I	246E Hourly	/ 23.11	24.52	26.03	27.63	29.33	SEIU
Maintenance Specialist I	Bi-We	ekly 1,849.10	1,961.80	2,082.56	2,210.14	2,346.32	
	Annua	ally 48,076.60	51,006.80	54,146.56	57,463.64	61,004.32	
Administrative Assistant II	270E Hourly	26.03	27.63	29.31	31.12	33.03	SEIU
Maintenance Specialist II	Bi-We	ekly 2,082.56	2,210.14	2,345.17	2,489.93	2,642.71	
	Annua	illy 54,146.56	57,463.64	60,974.42	64,738.18	68,710.46	
Maintenance Specialist I (W/WW)	247E Hourly	/ 26.56	28.18	29.91	31.75	33.71	SEIU
	Bi-We	ekly 2,124.61	2,254.22	2,393.08	2,539.80	2,696.43	
	Annua	illy 55,239.86	58,609.72	62,220.08	66,034.80	70,107.18	
Administrative Assistant III	295E Hourly	/ 29.46	31.27	33.19	35.22	37.39	SEIU
Maintenance Specialist III	Bi-We	ekly 2,357.18	2,501.96	2,655.31	2,817.24	2,991.18	
Technician I	Annua	olly 61,286.68	65,050.96	69,038.06	73,248.24	77,770.68	
Equipment Mechanic I							
Building Inspector I							
Technician I (W/WW)	296E Hourly	/ 30.04	31.89	33.85	35.92	38.13	SEIU
Laboratory Technician I	Bi-We	ekly 2,403.54	2,551.18	2,707.95	2,873.30	3,050.13	
Wastewater Treatment Plant Operator I	Annua	62,492.04	66,330.68	70,406.70	74,705.80	79,303.38	
Water Quality Technician I							
Water Treatment Operator I							
Maintenance Specialist II (W/WW)	271E Hourly	/ 30.51	32.37	34.35	36.48	38.71	SEIU
	Bi-We	ekly 2,440.45	2,589.83	2,748.39	2,918.17	3,097.14	
	Annua	illy 63,451.70	67,335.58	71,458.14	75,872.42	80,525.64	
Permit Technician	310E Hourly	/ 31.75	33.69	35.76	37.95	40.28	SEIU
Technician II	Bi-We	ekly 2,539.74	2,695.35	2,860.72	3,035.80	3,222.36	
Community Services Officer	Annua	illy 66,033.24	70,079.10	74,378.72	78,930.80	83,781.36	
Crime Analyst							
Equipment Mechanic II							
Police Officer Recruit							
Technician II (W/WW)	311E Hourly	/ 33.27	35.31	37.47	39.76	42.20	SEIU
Laboratory Technician II	Bi-We	ekly 2,661.67	2,824.58	2,997.48	3,180.95	3,376.19	
Water Treatment Operator II	Annua	illy 69,203.42	73,439.08	77,934.48	82,704.70	87,780.94	
Wastewater Treatment Plant Operator II							
Water Quality Technician II							
Maintenance Specialist III (W/WW)	298E Hourly	/ 33.57	35.64	37.83	40.14	42.61	SEIU
· · · · ·	Bi-We		2,850.91	3,026.18	3,211.07	3,408.75	
	Annua	illy 69,831.58	74,123.66	78,680.68	83,487.82	88,627.50	
Dispatcher	306C Hourly		36.95	39.21	41.60	44.15	POA
•	Bi-We		2,956.06	3,136.61	3,328.31	3,531.75	
	Annua		76,857.56	81,551.86	86,536.06	91,825.50	

Attachment 1, Exhibit A



								TAX5
Technician III	339E	Hourly	36.65	38.91	41.28	43.83	46.52	SEIU
Assistant Planner		Bi-Weekly	2,932.25	3,112.47	3,302.46	3,506.12	3,721.29	
Building Inspector III		Annually	76,238.50	80,924.22	85,863.96	91,159.12	96,753.54	
Engineering Inspector								
Engineering Technician III								
Fire Prevention Specialist I								
Information Systems Technician III								
Supervisor/Professional/Coordinator I								
Administrative Services Coordinator								
Adult Services Librarian								
Aquatics Coordinator								
Children's Services Librarian								
Civic Engagement Coordinator								
Emergency Services Coordinator								
Facilities Maintenance Supervisor								
Fleet Supervisor								
Landscape Supervisor								
Library Volunteer Coordinator								
Outreach Services Librarian								
Parking Coordinator								
Parks and Trails Supervisor								
Records Supervisor								
Recreation Marketing Coordinator								
Recreation Program Coordinator								
Recreation Volunteer Coordinator								
Senior Accountant								
Streets Maintenance Supervisor								
Technical Services Librarian								
Utility Billing Supervisor								
Supervisor/Professional/Coordinator I	338B	Hourly	36.65	38.91	41.28	43.83	46.52	MGMT
Executive Assistant/Deputy City Clerk		Bi-Weekly	2,932.25	3,112.47	3,302.46	3,506.12	3,721.29	
Human Resources Specialist		Annually	76,238.50	80,924.22	85,863.96	91,159.12	96,753.54	
Payroll/Risk Coordinator								
Technician III (W/WW)	340E	Hourly	37.38	39.67	42.10	44.69	47.44	SEIU
Wastewater Treatment Plant Operator III		Bi-Weekly	2,990.05	3,173.71	3,368.24	3,575.38	3,795.11	
Water Treatment Operator III		Annually	77,741.30	82,516.46	87,574.24	92,959.88	98,672.86	
Water Distribution Chief Operator								
Firefighter* - 56 hour	344C	Hourly	27.67	29.39	31.20	33.12	35.16	IAFF
		Bi-Weekly*	3,099.04	3,291.68	3,494.40	3,709.44	3,937.92	
		Annually*	80,575.04	85,583.68	90,854.40	96,445.44	102,385.92	
Firefighter - 40 hour	344C	Hourly	38.74	41.15	43.68	46.37	49.22	IAFF
-		, Bi-Weekly	3,099.04	3,291.68	3,494.40	3,709.44	3,937.92	
		Annually	80,575.04	85,583.68	90,854.40	96,445.44	102,385.92	

## Attachment 1, Exhibit A

								2010/22/2011/0
Pretreatment Coordinator	358E	Hourly	40.28	42.75	45.38	48.15	51.12	SEIU
Technician IV		Bi-Weekly	3,222.36	3,420.32	3,630.32	3,852.31	4,089.20	
Fire Prevention Specialist II		Annually	83,781.36	88,928.32	94,388.32	100,160.06	106,319.20	
Information Systems Technician IV								
Senior Building Inspector								
Senior Engineering Inspector								
Senior Water Quality Inspector								
Technical Supervisor I (W/WW)	359E	Hourly	41.07	43.59	46.27	49.11	52.12	SEIU
Wastewater Collections Supervisor		Bi-Weekly	3,285.28	3,487.27	3,701.27	3,928.42	4,169.88	
Wastewater Laboratory Supervisor		Annually	85,417.28	90,669.02	96,233.02	102,138.92	108,416.88	
Water Quality Supervisor								
Dispatch Supervisor	348C	Hourly	41.73	44.28	46.98	49.86	52.91	POA
		Bi-Weekly	3,338.07	3,542.14	3,758.79	3,988.82	4,232.95	
		Annually	86,789.82	92,095.64	97,728.54	103,709.32	110,056.70	
Professional Manager I	362B	Hourly	42.11	44.68	47.43	50.35	53.44	MGMT
Associate Development Review Engineer		Bi-Weekly	3,369.04	3,574.44	3,794.75	4,027.66	4,275.39	
Associate Planner		Annually	87,595.04	92,935.44	98,663.50	104,719.16	111,160.14	
Development Services Manager		•						
Firefighter/Paramedic* - 56 hour	363C	Hourly	31.03	32.95	34.99	37.15	39.44	IAFF
		Bi-Weekly*	3,475.36	3,690.40	3,918.88	4,160.80	4,417.28	
		Annually*	90,359.36	95,950.40	101,890.88	108,180.80	114,849.28	
Firefighter/Paramedic - 40 hour	363C	Hourly	43.44	46.13	48.99	52.01	55.22	IAFF
		Bi-Weekly	3,475.36	3,690.40	3,918.88	4,160.80	4,417.28	
		Annually	90,359.36	95,950.40	101,890.88	108,180.80	114,849.28	
Fire Engineer* - 56 hour	355C	Hourly	31.97	33.96	36.05	38.26	40.62	IAFF
0		, Bi-Weekly*	3,580.64	3,803.52	4,037.60	4,285.12	4,549.44	
		Annually*	93,096.64	98,891.52	104,977.60	111,413.12	118,285.44	
Fire Engineer - 40 hour	355C	Hourly	44.76	47.54	50.47	53.56	56.87	IAFF
C C		, Bi-Weekly	3,580.64	3,803.52	4,037.60	4,285.12	4,549.44	
		Annually	93,096.64	98,891.52	104,977.60	111,413.12	118,285.44	
Technical Supervisor II (W/WW)	379E	Hourly	45.36	48.15	51.09	54.25	57.58	SEIU
Wastewater Chief Plant Operator		, Bi-Weekly	3,628.60	3,851.75	4,087.49	4,339.85	4,606.46	
Water Distribution Supervisor		Annually	94,343.60	100,145.50	106,274.74	112,836.10	119,767.96	
Water Chief Plant Operator		,	,				,	
Police Officer	361C	Hourly	46.16	48.96	51.97	55.15	58.53	POA
		, Bi-Weekly	3,692.66	3,916.93	4,157.42	4,411.67	4,682.18	
		Annually	96,009.16	101,840.18	108,092.92	114,703.42	121,736.68	
Management Analyst	400B	Hourly	47.79	50.75	53.90	57.24	60.79	MGMT
		Bi-Weekly	3,822.89	4,059.90	4,311.62	4,578.94	4,862.84	
		Annually	99,395.14	105,557.40	112,102.12	119,052.44	126,433.84	
Fire Engineer/Paramedic* - 56 hour	3700	Hourly	35.82	38.03	40.38	42.87	45.51	IAFF
	2.50	Bi-Weekly*	4,011.84	4,259.36	4,522.56	4,801.44	5,097.12	
		Annually*	104,307.84	110,743.36	117,586.56	124,837.44	132,525.12	
Fire Engineer/Paramedic - 40 hour	3700	Hourly	50.15	53.24	56.53	60.02	63.71	IAFF
	5,50				4,522.56		5,097.12	
		Bi-Weekly	4,011.84	4,259.36	4,57756	4,801.44	5.(19717	

Attachment 1, Exhibit A

								10
Assistant Human Resources Manager	411B	Hourly	49.96	53.05	56.31	59.78	63.46	MGMT
City Clerk		Bi-Weekly	3,996.73	4,243.93	4,504.86	4,782.33	5,077.03	
Homeless Services Manager		Annually	103,914.98	110,342.18	117,126.36	124,340.58	132,002.78	
Professional Manager II								
Airport Manager								
Assistant Capital Projects Manager								
Deputy Building Official								
Economic Development Manager								
GIS Analyst								
Maintenance Services Superintendent								
Recreation Services Manager								
Senior Development Review Engineer								
Senior Planner								
Solid Waste Manager								
Stormwater Manager								
Support Services Manager								
Water Utility Engineer								
Fire Captain* - 56 hour	403C	Hourly	38.37	40.73	43.24	45.92	48.74	IAFF
		Bi-Weekly*	4,297.44	4,561.76	4,842.88	5,143.04	5,458.88	
		Annually*	111,733.44	118,605.76	125,914.88	133,719.04	141,930.88	
Fire Captain - 40 hour	403C	Hourly	53.72	57.02	60.54	64.29	68.24	IAFF
		Bi-Weekly	4,297.44	4,561.76	4,842.88	5,143.04	5,458.88	
		Annually	111,733.44	118,605.76	125,914.88	133,719.04	141,930.88	
Sergeant	421C	Hourly	57.53	61.05	64.81	68.79	73.02	POA
		Bi-Weekly	4,602.76	4,884.33	5,184.40	5,503.54	5,841.20	
		Annually	119,671.76	126,992.58	134,794.40	143,092.04	151,871.20	
Fire Captain/Paramedic* - 56 hour	423C	Hourly	43.24	45.92	48.74	51.76	54.95	IAFF
		Bi-Weekly*	4,842.88	5,143.04	5 <i>,</i> 458.88	5,797.12	6,154.40	
		Annually*	125,914.88	133,719.04	141,930.88	150,725.12	160,014.40	
Fire Captain/Paramedic - 40 hour	423C	Hourly	60.54	64.29	68.24	72.46	76.93	IAFF
		Bi-Weekly	4,842.88	5,143.04	5 <i>,</i> 458.88	5,797.12	6,154.40	
		Annually	125,914.88	133,719.04	141,930.88	150,725.12	160,014.40	
Professional Manager III	460B	Hourly	63.77	67.71	71.88	76.30	81.00	MGMT
Capital Projects Engineer		Bi-Weekly	5,101.62	5,416.95	5,750.53	6,104.13	6,480.05	
Chief Building Official		Annually	132,642.12	140,840.70	149,513.78	158,707.38	168,481.30	
City Engineer								
City Librarian								
City Planner								
Finance Manager								
Human Resources/Risk Manager								
Information Technology Manager								
Public Works Operations Manager								
De suele el Master Marie sera								

Recycled Water Manager

Utilities Planning and Engineering Manager

Wastewater Manager

Water Resources Manager

### City of Paso Robles Wage Schedule Adopted: June 17, 2025

Effective Date: June 17, 2025

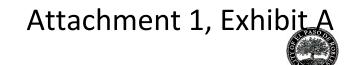
## Attachment 1, Exhibit A

								1433
Operations Battalion Chief* - 56 hour	468B	Hourly	50.26	53.35	56.65	60.14	63.84	MGMT
		Bi-Weekly*	5,629.12	5,975.20	6,344.80	6,735.68	7,150.08	
		Annually*	146,357.12	155,355.20	164,964.80	175,127.68	185,902.08	
Operations Battalion Chief - 40 hour	468B	Hourly	70.37	74.70	79.31	84.19	89.38	MGMT
		Bi-Weekly	5,629.36	5,976.30	6,344.46	6,734.98	7,150.28	
		Annually	146,363.36	155,383.80	164,955.96	175,109.48	185,907.28	
Battalion Chief/Fire Marshal	468A	Hourly	70.37	74.70	79.31	84.19	89.38	MGMT
		Bi-Weekly	5,629.36	5,976.30	6,344.46	6,734.98	7,150.28	
		Annually	146,363.36	155,383.80	164,955.96	175,109.48	185,907.28	
Deputy Community Development Director/City Engineer	470A	Hourly	72.38	76.85	81.59	86.60	91.94	MGMT
		Bi-Weekly	5,790.34	6,148.23	6,526.85	6,928.19	7,354.86	
		Annually	150,548.84	159,853.98	169,698.10	180,132.94	191,226.36	
Police Commander	468C	Hourly	75.29	79.93	84.85	90.07	95.62	MGMT
		<b>Bi-Weekly</b>	6,023.40	6,394.52	6,788.01	7,205.66	7,649.81	
		Annually	156,608.40	166,257.52	176,488.26	187,347.16	198,895.06	
Deputy Fire Chief	500B	Hourly	78.83	83.71	88.90	94.40	100.24	MGMT
		<b>Bi-Weekly</b>	6,306.74	6,697.12	7,111.71	7,552.00	8,019.58	
		Annually	163,975.24	174,125.12	184,904.46	196,352.00	208,509.08	
Deputy Police Chief	505B	Hourly	79.78	84.71	89.92	95.46	101.34	MGMT
Executive Manager		Bi-Weekly	6,382.21	6,776.44	7,193.55	7,636.98	8,107.33	
Administrative Services Director		Annually	165,937.46	176,187.44	187,032.30	198,561.48	210,790.58	
Assistant City Manager								
Community Development Director								
Community Services Director								
Public Works Director								
Utilities Director								
Safety Executive Manager	513C	Hourly	88.03	93.47	99.22	105.34	111.82	MGMT
Fire Chief		Bi-Weekly	7,042.50	7,477.21	7,937.85	8,427.37	8,945.75	
Police Chief		Annually	183,105.00	194,407.46	206,384.10	219,111.62	232,589.50	
City Manager	CMA	Hourly	129.33	•	•	•	129.33	
		, Bi-Weekly	10,346.15				10,346.15	
		Annually	269,000.00				269,000.00	Contract

\*Annual and bi-weekly totals are based on the average number of hours worked over a 3 year period

### City of Paso Robles Wage Schedule Adopted: June 17, 2025

Effective Date: June 17, 2025



#### Part-Time Hourly Rates

Classification/Job Title		Step 1	Step 2	Step 3	Step 4	Group
Staff Aide	SA Hourly	17.36	17.93	18.51	19.09	Part-Time
Clerical/Customer Service Aide						
Maintenance Aide						
Recreation Aide						
Aquatics Office Assistant	SAA1 Hourly	17.93	18.51	19.09	19.66	Part-Time
Staff Assistant I	SA1A Hourly	19.09	19.66	20.25	20.83	Part-Time
Library Staff Assistant I						
Recreation Staff Assistant I						
Entry-Level Labor/Maintenance						
Lifeguard/Swim Instructor	SAA2 Hourly	18.51	19.66	20.83	21.98	Part-Time
Staff Assistant II	SA2A Hourly	21.69	22.27	22.85	23.42	Part-Time
Journey-Level Labor/Maintenance						
Library Staff Assistant II						
Police Records Cadet						
Recreation Staff Assistant II						
Staff Assistant III	SA3A Hourly	24.59	25.16	25.74	26.32	Part-Time
Advanced-Level Labor/Maintenance						
Assistant Police Dispatcher						
Community Services Officer						
Engineering Intern						
Library Staff Assistant III						
Planning Intern						
Recreation Staff Assistant III						
Water Conservation Assistant						
Assistant Pool Manager	SAA3 Hourly	23.72	24.87	26.03	27.19	Part-Time
Staff Assistant IV	SA4A Hourly	28.63	29.50	30.36	31.24	Part-Time
Level II Police Officer						
Library Coordinator						
Pool Manager						

Т	itle	

Title			
Reserve Police Officer	-	Uncompensated	Volunteer